Undergraduate Diploma in Digital Marketing

Basics of Search Engine Optimization & Content Creation in CRM

Lecture Title: Web Creation for Digital Marketing Penetration



Lecturer: PIERRE PORTELLI Date: 14.01.2025

The role of a website in digital marketing is central and multifaceted, serving as the digital storefront for a brand, a hub for content marketing, a platform for customer engagement, and a critical tool for data collection and analysis.



Brand Visibility and Awareness – Nike's Website

• Combines sleek design with user-friendly navigation, showcasing its brand ethos and product range. It uses high-quality imagery, engaging content, and interactive elements to draw visitors in, effectively increasing brand visibility and awareness.







Brand Visibility and Awareness – Airbnb's Case Study

 Airbnb's website redesign focused on enhancing user experience with improved search functionality, inspirational content, and a streamlined booking process. This redesign significantly increased bookings and user engagement, demonstrating the website's role in boosting brand visibility and facilitating transactions through its User Interface (UI) design.







Content Marketing Hub - HubSpot's website

 Not just a product showcase; it's a comprehensive resource for inbound marketing, sales, and customer service information. By offering valuable content like blogs, guides, and free tools, HubSpot positions itself as an authority in its field, driving traffic and generating leads.



Undergraduate Diploma in Digital Marketing

Introduction to Web Creation





Content Marketing Hub - American Express's Case Study

 American Express's Open Forum website serves as a content hub for small business owners, offering articles, videos, and forums on topics ranging from finance to marketing. This strategy has successfully built a community around the brand, enhancing customer loyalty and establishing American Express as a thought leader in the small business sector. Lead Generation and Conversion - Salesforce's website

 Optimised for lead generation, featuring clear calls-to-action (CTAs), easy-to-find contact forms, and accessible product demonstrations that encourage visitors to engage with the brand and enter the sales funnel.





Lead Generation and Conversion - Dropbox's website

 Dropbox's website simplifies the user journey from landing page to conversion, with minimalistic design and clear CTAs like "Try free for 30 days." This approach has been effective in increasing sign-ups, demonstrating how website design can directly impact conversion rates.





Customer Engagement and Support - Zappos Website

 Zappos leverages its website to offer exceptional customer service, with features like extensive product descriptions, customer reviews, and a prominent, easy-to-use help section. This enhances the customer experience and fosters brand loyalty.

Undergraduate Diploma in Digital Marketing

Introduction to Web Creation

Customer Service Video Five Tips From Zappos Twitter @Hyken www.hyken.com



Customer Engagement and Support – IKEA Case Study

 IKEA's website includes interactive tools like the Virtual Room
Designer, which engages customers by allowing them to visualise how products would look in their space. This interactive element not only enhances the customer experience but also drives sales by helping customers make informed purchasing decisions.



Undergraduate Diploma in Digital

Introduction to Web Creation



Marketing

Analytics and Insight Gathering – Netflix Website

 Netflix uses its website not just to stream content but to gather vast amounts of data on viewer preferences and behaviours. This data informs content creation and recommendation algorithms, optimising the user experience and retaining subscribers.



Undergraduate Diploma in Digital Marketing

Introduction to Web Creation







Analytics and Insight Gathering – Spotify Case Study

 Spotify's website and app collect data on listening habits, which the company uses to personalise music recommendations, create targeted advertising, and even guide the development of new features and services. This approach has helped Spotify remain competitive in the streaming music industry by continually adapting to user needs.





WEB Design & Marketing

The synergy between web design and marketing strategy is pivotal for any business aiming to succeed online. This synergy ensures that a website not only looks appealing but also aligns with the brand's marketing objectives, effectively engaging users and guiding them towards conversion goals.

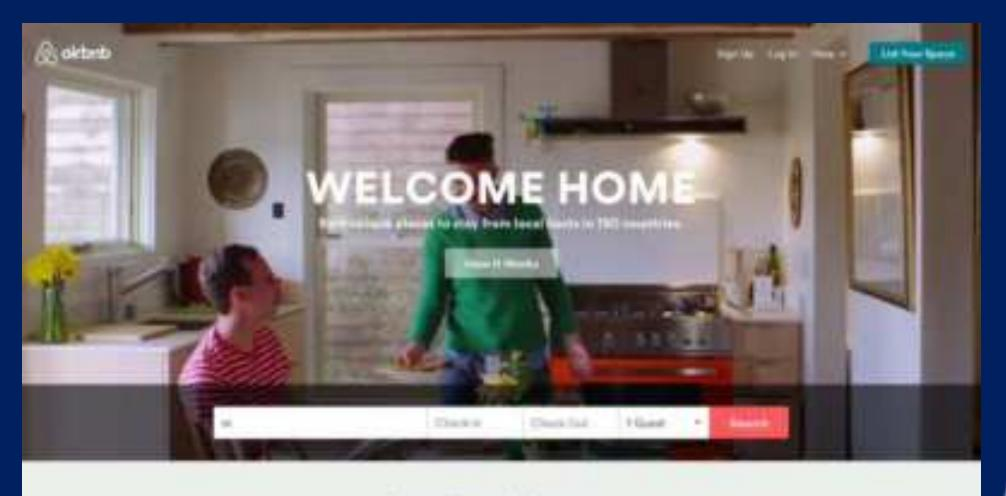
WEB Design & Marketing

1. Seamless Brand Experience: Apple's website is a masterclass in seamless brand experience, mirroring the simplicity and elegance of its products in its web design. The website's clean aesthetic, intuitive navigation, and immersive product presentations reinforce Apple's brand values of innovation and quality.

WEB Design & Marketing

2. User-Centric Design: Airbnb's website design focuses on providing a user-centric experience, with features like personalised search filters, engaging property images, and easy-to-navigate interfaces. This design approach directly supports its marketing strategy of making travel booking as simple and appealing as possible.

Undergraduate Diploma in Digital Marketing



Start Your Adventure

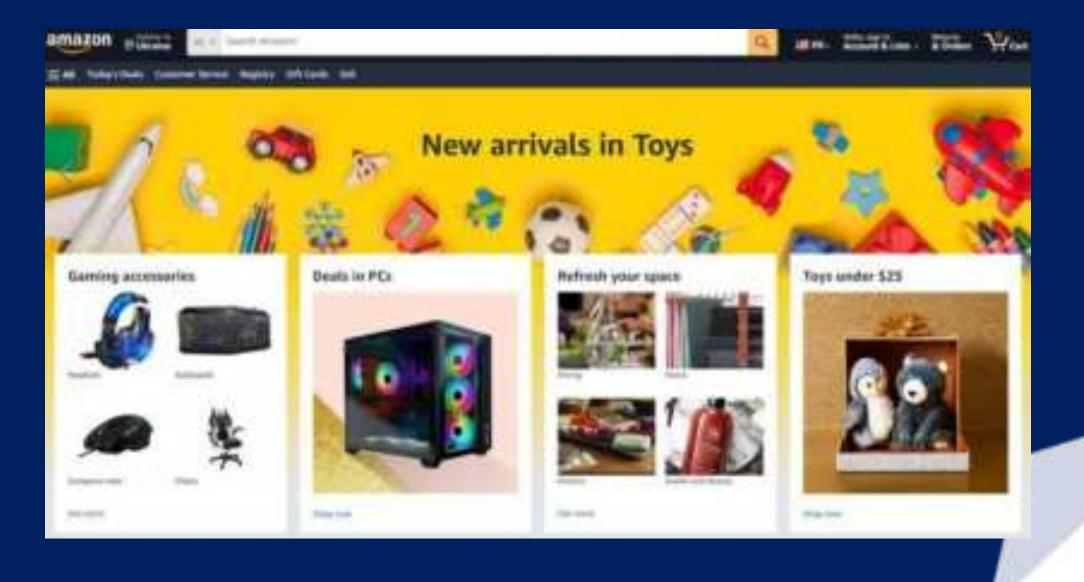
Wa've interest balances you'll love, all around the works

WEB Design & Marketing

3. Conversion Optimization: Amazon's website is optimised for conversions, with features like one-click ordering, personalised ed recommendations, and prominently displayed customer reviews. Each design element is strategically placed to minimise friction in the purchasing process.

Undergraduate Diploma in Digital Marketing

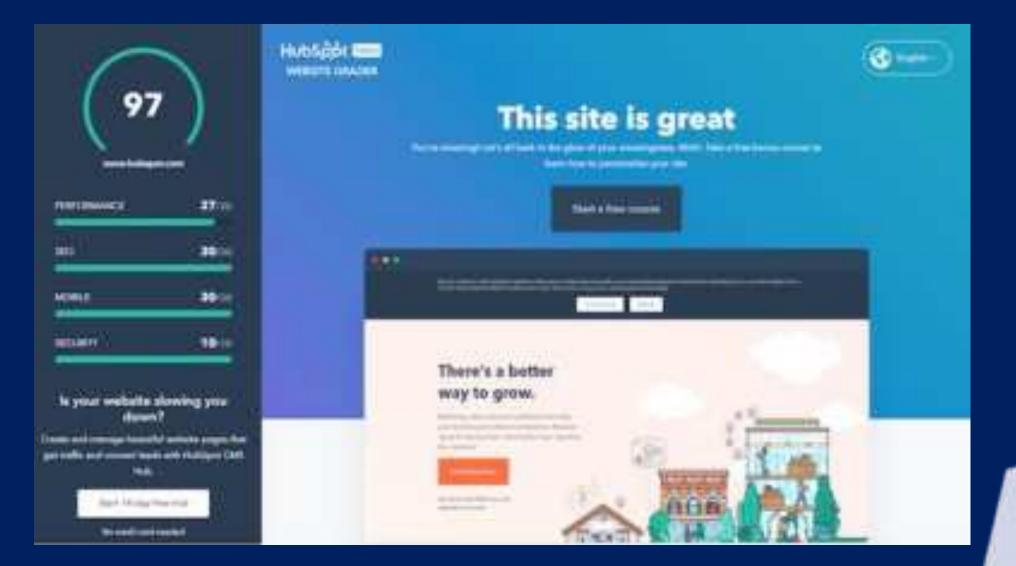
Introduction to Web Creation



sense hits submitted

WEB Design & Marketing

4. Content-Driven Strategy: HubSpot's website integrates its inbound marketing strategy through a content-driven approach, offering a wealth of resources like blogs, e-books, and courses. The design facilitates easy access to these resources, encouraging user engagement and lead generation.





WEB Design & Marketing

5. Interactive and Engaging Elements: Nike's focus on its use of interactive web design elements reveals a deeper synergy with its marketing strategy. Features like custom product builders and immersive video content engage users while highlighting the innovation and customisation Nike offers.



Undergraduate Diploma in Digital Marketing





Class Exercise: 30 min

- Select a website that you like.
- List three things that signify the synergy between web design and marketing strategy.
- Give reasons for your selection.



Fundamentals of Effective Web Design

Principles of Good Website Design: Clarity

Clarity in website design is crucial for ensuring that visitors can easily understand the purpose of a website, navigate through its pages, and find the information or products they seek without confusion or frustration. It directly impacts user experience, engagement, conversion rates, and, ultimately, the success of the website.

Fundamentals of Effective Web Design

Principles of Good Website Design: Clarity

- Clear navigation helps users find what they need quickly and efficiently, reducing bounce rates and improving the overall user experience. Example: Amazon
- Websites have a short window to grab visitors' attention. Clarity in the website's value proposition and content ensures that users understand the site's purpose from the moment they land on it. Example: Dropbox

Principles of Good Website Design: Clarity

- A clear and intuitive design enhances user satisfaction by making interactions with the website easy and rewarding. Example: Google
- Clarity in the call-to-action (CTA) buttons, forms, and conversion paths guides users smoothly through the sales or subscription funnel, increasing the likelihood of conversion. Example: NETFLIX

Principles of Good Website Design: Clarity

 A clear and professionally designed website establishes trust and credibility, showing that a business values its customers and is serious about providing a good service or product. Example: Apple



Principles of Good Website Design: Simplicity

Simplicity in website design is essential for creating user-friendly, efficient, and aesthetically pleasing websites. It focuses on the core content and functionality, removing unnecessary elements that do not contribute to the user's goals. The benefits of simplicity include improved usability, faster loading times, and a better overall user experience.

Principles of Good Website Design: Simplicity

- Simple designs are easier for users to understand and navigate, leading to a more intuitive and satisfying user experience. Users can find information faster and navigate the website with ease. Example: <u>www.medium.com</u>
- With the increasing use of mobile devices to access the internet, simplicity in design ensures that websites are responsive and function well on screens of all sizes. Example: <u>www.Airbnb.com</u>



Principles of Good Website Design: Simplicity

- Simple designs typically require fewer resources, such as images and scripts, which can significantly reduce page loading times and improve site performance.
 Example: <u>www.google.com</u>
- A simple design helps in communicating the message more effectively by focusing the user's attention on the most important content without overwhelming them with too much information or too many choices. Example: <u>www.trello.com</u>

Principles of Good Website Design: Simplicity

 Simplifying the design of conversion elements, such as call-to-action (CTA) buttons and forms, can lead to higher conversion rates by making it easier for users to understand what action to take. Example: <u>www.dropbox.com</u>



Principles of Good Website Design: Responsiveness

The importance of responsiveness in web design cannot be overstated in today's diverse and ever-changing digital landscape. Responsive web design ensures that a website looks and functions well on a variety of devices and screen sizes, from desktop computers to smartphones and tablets. This adaptability improves user experience, enhances SEO, and increases the reach and effectiveness of a website.

Principles of Good Website Design: Responsiveness

- Responsiveness ensures that users have a seamless and consistent experience regardless of the device they use. A site that adjusts dynamically to fit the screen it's viewed on can significantly reduce zooming, scrolling, and resizing, which can frustrate users and drive them away. Example: <u>www.spotify.com</u>
- Google and other search engines favour responsive websites in their ranking algorithms. A responsive design is considered a best practice for SEO, as it provides a single URL for content, making it easier for search engines to crawl and index the site. Example: <u>www.huffingtonpost.com</u>

Principles of Good Website Design: Responsiveness

- With the increasing prevalence of smartphones, a responsive design enables businesses to reach a larger audience of mobile users. A mobile-friendly website is essential for tapping into the market of users who primarily access the internet through their mobile devices. Example: <u>www.etsy.com</u>
- Maintaining separate sites for mobile and desktop users can be costly and timeconsuming. A responsive design eliminates the need for duplicate content and consolidates your web presence into a single, easy-to-manage site. Example <u>www.dribbble.com</u>

Principles of Good Website Design: Responsiveness

 As new devices and screen sizes continue to emerge, a responsive website is well-prepared to adapt to future changes in the digital landscape. This scalability ensures that a website remains functional and visually appealing across any future devices. Example: <u>www.bbc.com</u>

- UX: Airbnb's platform simplifies the complex process of booking lodging by guiding users through a seamless journey from search to reservation. Its personalised recommendations, easy navigation, and transparent pricing information enhance the overall user experience.
- UI: The interface design is clean and inviting, with high-quality images and a consistent colour scheme that makes the platform enjoyable and easy to use

- UX: Slack revolutionised team communication by offering an intuitive, organised platform that integrates with numerous third-party applications. Its user experience is optimised for efficiency, allowing users to easily find conversations, shared files, and collaborate in real-time.
- UI: The interface features a straightforward layout, customisable themes, and intuitive controls that make navigation between channels and direct messages smooth, fostering a positive user environment.

- UX: Google Maps provides an exceptional user experience by offering detailed, accurate mapping and navigation services. Features like real-time traffic updates, route optimization, and location-based suggestions are designed to fulfill user needs comprehensively.
- UI: The interface is clean and functional, with intuitive icons, easy-to-read map styles, and a layout that allows for quick access to directions, search, and other features, making complex information easily digestible.



- UX: Duolingo offers a gamified learning experience that makes language learning accessible and fun. Its UX design includes personalised learning paths, immediate feedback, and motivational elements like streaks and badges to encourage continuous learning.
- UI: The app's UI is colourful and engaging, with friendly illustrations and a clear, consistent layout that makes navigating through lessons a delight.

Mobile-First Design

Mobile-first design is an approach in web development and design where the website or application is first created for mobile devices and then adapted for larger screens like tablets and desktops. This strategy acknowledges the growing prevalence of mobile internet users and aims to prioritise their experience. The benefits of mobile-first design are numerous, impacting not only user experience but also SEO, performance, and development efficiency.

Undergraduate Diploma in Digital Marketing





Creating SEO-friendly content is essential for improving visibility in search engine results and attracting the right audience to your website.

1. Understand Your Audience

- Knowing who you are writing for helps tailor your content to answer their questions, solve their problems, and meet their needs.
- Conduct audience research to understand their interests, pain points, and the language they use.



2. Keyword Research

- Identifying the right keywords is crucial for optimising your content for the terms your audience is searching for.
- Use keyword research tools to find relevant keywords with good search volume and intent that match your content.
- 3. Focus on Search Intent
- Aligning your content with the search intent behind the keywords ensures that your content meets the needs of the searcher.
- Analyse the top-ranking content for your chosen keywords to understand what type of content (informative, transactional, etc.) ranks well.

- 4. Optimize Title Tags and Meta Descriptions
- These elements appear in search results and can influence whether someone clicks on your content.
- Include target keywords in your title and meta description, but ensure they are compelling and accurately describe the content.

- 5. Use Headings and Subheadings
- Proper use of headings (H1, H2, H3) helps structure your content, making it easier for readers and search engines to understand the main points.
- Use headings to organise content logically and include relevant keywords where appropriate

- 6. Ensure High-Quality, Original Content
- Search engines prioritise content that is valuable, informative, and unique.
- Focus on creating content that provides unique insights, detailed information, or a new perspective on a topic.

- 7. Optimize for Readability
- Content that is easy to read and understand can improve user engagement, a factor that search engines consider.
- Use short paragraphs, bullet points, and images to break up text and enhance readability

8. Internal and External Linking

- Linking to relevant internal and external content can provide additional value to your readers and help search engines understand the context of your content.
- Link to your own relevant articles and authoritative external sources to enhance your content's credibility and SEO.

9. Optimize Images

- Images can enhance user engagement, but they need to be optimised to not adversely affect page load times.
- Use descriptive file names and alt tags for images and compress them to speed up loading tim

10. Mobile Optimization

- With the increasing prevalence of mobile search, ensuring your content is mobile-friendly is essential.
- Ensure your website's design is responsive and that content is easily readable on mobile devices.

11. Content Promotion

- Creating great content is just the first step; promoting your content through social media, email newsletters, and other channels can increase its reach and visibility.
- Develop a promotion strategy to get your content in front of your target audience and encourage shares and backlinks.

Undergraduate Diploma in Digital Marketing

Content for SEO



serve 110-million, addressing

Undergraduate Diploma in Digital Marketing

Basics of Search Engine Optimization & Content Creation in CRM

THANK YOU FOR TODAY

Lecturer: PIERRE PORTELLI Date: 14.01.2025



Undergraduate Diploma in Digital Marketing